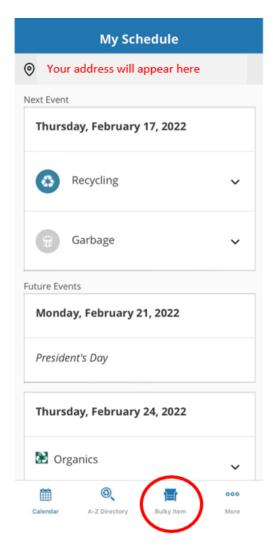
Step by Step Guide to Request One Free Bulky Item Pickup (for Apple Devices/iPhone)

Open the RecycleRight App.
 Click on Bulky Item with the chair icon.

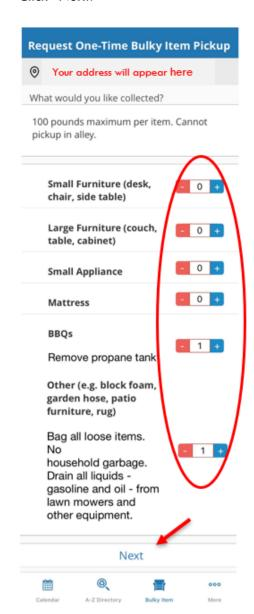




2. Select up to 5 items.

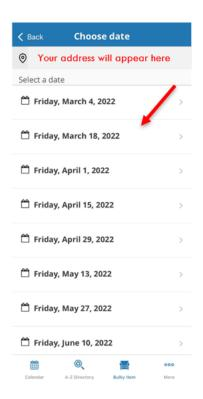
If you click "Other" you will be asked to specify those items in step 4.

Click "Next."

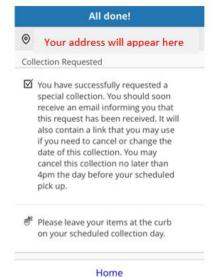


3. Select one of the dates listed.

You may use this benefit one time before December 31, 2022.



5. That's it, you're all done! You will receive a confirmation, and your request will also appear on your collection calendar.



4. Enter your name, phone number and email.
Describe any "Other" items selected for pickup.
Click "Next."

