



# Salary Review Commission

#### **Kelsey Sanfilippo**

Classification & Compensation Analyst Human Resources July 2, 2024




### **Information** Requested

- CPI-W
- Comparator City Salary Info
- City Employee COLA
- Review of Councilmember Assigned Boards and **Commissions**
- Additional Info



# Consumer **Price Index**

March 2023 and March 2024







### **Consumer Price Index – West**

- March 2023 reported 4.7%
- Total CPI W 8.5%

March 2024 reported 3.8%



### **Applying CPI - W**

### **Examples of Salaries**

Current 2024 Salary Rates				
	Mayor	Mayor Pro Tempore	Councilmembers	
Monthly	\$3,163.00	\$2,750.00	\$2,474.00	
Annual	\$37,956.00	\$33,000.00	\$29,688.00	
2025	Salaries (Monthly/An	nual) (Two-Year Avera	ige CPI-W*)	
CPI-W	Mayor	Mayor Pro Tempore	Councilmembers	
4.25%	3,297.43	2,866.88	2,579.15	
Annual	39,569.13	34,402.50	30,949.74	
2026 Salaries (Monthly/Annual)				
CPI-W	Mayor	Mayor Pro Tempore	Councilmembers	
4.25%	3,437.57	2,988.72	2,688.76	
Annual	41,250.82	35,864.61	32,265.10	

2025 Salaries (Monthly/Annual) (2023 CPI-W/2024 CPI-W)				
CPI-W	Mayor	Mayor Pro Tempore	Councilmembers	
4.70%	3,311.66	2,879.25	2,590.28	
Annual	39,739.93	34,551.00	31,083.34	
	2026 Salaries (N	Monthly/Annual)		
CPI-W	Mayor	Mayor Pro Tempore	Councilmembers	
3.80%	3,437.50	2,988.66	2,688.71	
Annual	41,250.05	35,863.94	32,264.50	
2025 Salaı	ries (Monthly/Annu	al) (Two-Year Combin	ed CPI-W)	
CPI-W	Mayor	Mayor Pro Tempore	Councilmembers	
8.50%	3,431.86	2,983.75	2,684.29	
Annual	41,182.26	35,805.00	32,211.48	
2026 Salaries (Monthly/Annual)				
CPI-W	Mayor	<b>Mayor Pro Tempore</b>	Councilmembers	
8.50%	3,723.56	3,237.37	2,912.45	
Annual	44,682.75	38,848.43	34,949.46	



# Comparator **Salaries**

**Council - Manager** 





#### **Salaries of Elected Officials**


Form of Government: Council - Manager

City	Mayor	Mayor Pro Tempore	Councilmember	Population
Bellevue, WA	2,829	2,539	2,394	155,000
Kennewick, WA	1,600	1,500	1,400	87,120
Kirkland, WA	4,000		3,200	96,710
Lakewood, WA	1,855	1,740	1,625	64,620
Pasco, WA	1,450		1,115	82,220
Richland, WA	1,519		1,269	
Sammamish, WA*	1,476	1,320	1,320	68,410
Spokane Valley, WA	2,250		1,800	108,800
Tacoma, WA	9,766	5,512	4,960	225,100
Vancouver, WA	3,163	2,750	2,474	202,600
Yakima, WA	1,375	1,175	1,075	99,370



# **City Employee COLA**

**COLAs Received in 2023 and** 2024







### Non- Union City Employee COLA


January 2023 – 5%

January 2024 – 5%



# Assigned **Boards and** Commissions

**Councilmembers assigned** as primary or alternate





### **Boards & Commissions Assignments**

#### **Assigned Councilmembers**


Councilmember	Primary	Alternate	Required
Anne McEnerny-Ogle – Mayor	11	3	6
Erik Paulsen – Mayor Pro Tempore	8	1	5
Bart Hansen – Councilmember	2	3	1
Diana Perez – Councilmember	4	1	1
Kim Harless – Councilmember	4	1	2
Sarah Fox – Councilmember	5	2	1
Ty Stober – Councilmember	6	1	1

Per Policy 100-33 Required – 8; By Choice or Asked to Join – 6; Mayor/Mayor Pro Tempore Required - 4



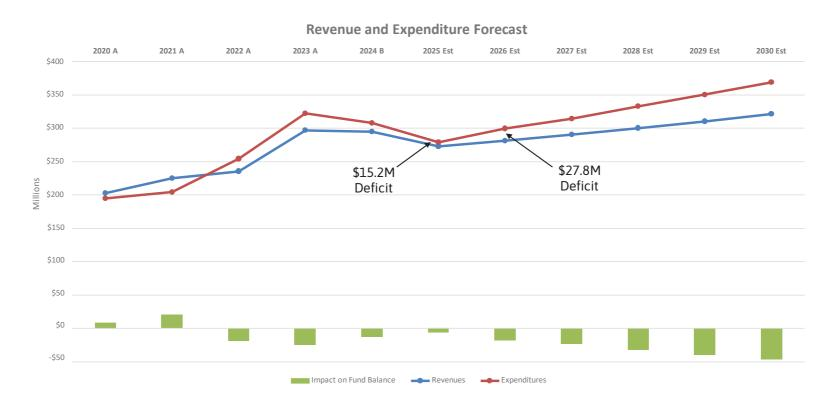
# **Additional Information**

**2025 – 2026 Projected Budget Deficit is 43 Million** 





#### 2025-2030 General, Street, and Fire Funds Forecast



# **Additional Information**

**Elected Officials Benefit Information** 





### **Benefits Overview**





- Medical/Vision/Dental
- HSA/FSA
- EAP & LifeBalance through Canopy
- Optional Deferred Comp PERS & 457
- AFLAC/LegalShield/529
- City Provided Basic Life & AD&D



#### **Healthcare Premiums**


#### **Councilmembers are Considered Fulltime**

Healthcare Plan	Employee Only	EE + Spouse	EE+ Children	Family
Regence PPO w/Vision	104.22	314.98	257.61	467.97
HD Regence	87.47	183.72	157.43	253.71
Kaiser	148.29	366.87	323.19	585.47
HD Kaiser	98.69	197.32	177.73	295.98
Delta Dental – Buy Up	2.86	5.03	6.56	8.75
Kaiser Dental	0	0	0	0


Medical Opt Out - \$431.42



# Discussion







### **Next Meeting Dates**

- July 9th Aspen Community Room 1st floor
- July 16th Birch Conference Room 2<sup>nd</sup> floor – may change\*
- July 23<sup>rd</sup> Birch Conference Room 2<sup>nd</sup> floor



# Thank You Slide









# Salary Review Commission

#### **Kelsey Sanfilippo**

Classification & Compensation Analyst Human Resources July 9, 2024

### Salary Schedule – City Charter Options

#### Section 2.18(d)

- Set salaries with increases based on the Charter designated Consumer Price Index (CPI)
- 2. Propose salary increases at more than the CPI, subject to voter approval.

- 3. Freeze salaries by adopting no salary adjustments
- 4. Decrease salaries (only affects councilmembers elected to a new term after adoption)






### **Information** Requested

- Salary Impacts to **Budget Deficit**
- Salary Placeholder in **Projected Budget**



# Salary Impacts to **Budget Deficit**

**Review Options** 





### Examples of Salaries – Presented at July 2 Meeting

#### **With Corrected Salaries**

Current 2024 Salary Rates				
	Mayor	Mayor Pro Tempore	Councilmembers	
Monthly	\$3,163.00	\$2,750.00	\$2,474.00	
Annual	\$37,956.00	\$33,000.00	\$29,688.00	
2	025 Salaries (Monthly/An	nual) (Two-Year Average	CPI-W*)	
CPI-W	Mayor	Mayor Pro Tempore	Councilmembers	
4.25%	3,297.43	2,866.88	2,579.15	
Annual	39,569.16	34,402.56	30,949.80	
2026 Salaries (Monthly/Annual)				
CPI-W	Mayor	Mayor Pro Tempore	Councilmembers	
4.25%	3,437.57	2,988.72	2,688.76	
Annual	41,250.84	35,864.64	32,265.12	


2025 Salaries (Monthly/Annual) (2023 CPI-W/2024 CPI-W)				
CPI-W	Mayor	Mayor Pro Tempore Councilmemb		
4.70%	3,311.66	2,879.25	2,590.28	
Annual	39,739.92	34,551.00	31,083.36	
	2026 Salaries	(Monthly/Annual)		
CPI-W	Mayor	Mayor Pro Tempore	Councilmembers	
3.80%	3,437.50	2,988.66	2,688.71	
Annual	41,250.00	35,863.92	32,264.52	
20	25 Salaries (Monthly/Anı	nual) (Two-Year Combine	d CPI-W)	
CPI-W	Mayor	Mayor Pro Tempore	Councilmembers	
8.50%	3,431.86	2,983.75	2,684.29	
Annual	41,182.32	35,805.00	32,211.48	
2026 Salaries (Monthly/Annual)				
CPI-W	Mayor	Mayor Pro Tempore	Councilmembers	
8.50%	3,723.56	3,237.37	2,912.45	
Annual	44,682.72	38,848.44	34,949.40	



### **Budget Savings if No Salary Increase** This Shows the Salary Increases Based on CPI-W

2025 Salary Increase	Mayor	Mayor Pro Tempore	Councilmembers
4.25% Increase	\$1,613.16	\$1,402.56	\$1,261.80
4.70% Increase	\$1,783.92	\$1,551.00	\$1,395.36
8.50% increase	\$3,226.32	\$2,805.00	\$2,523.48
2026 Salary Increase	Mayor	Mayor Pro Tempore	Councilmembers
4.25% Increase	\$1,681.68	\$1,462.08	\$1,315.32
3.80% Increase	\$1,510.08	\$1,312.92	\$1,181.16
8.50% increase	\$3,500.40	\$3,043.44	\$2,737.92
Salary Increase Precentage	2025	2026	Total Salary Impact
4.25% Increase	\$4,277.52	\$4,459.08	\$8,736.60
4.70% Increase	\$4,730.28		
3.80% Increase		\$4,004.16	\$8,734.44
8.50% increase	\$8,554.80	\$9,281.76	\$17,836.56






### Salary Placeholder


 The projected budget shows a 4.25% salary increase



# Discussion







### **Next Meeting Dates**

- July 16th Birch Conference Room 2<sup>nd</sup> floor – 6pm
- July 23<sup>rd</sup> Birch Conference Room 2<sup>nd</sup> floor – 3pm



# Thank You Slide



